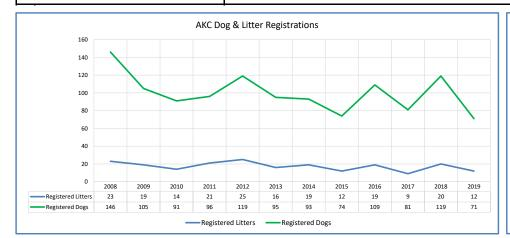
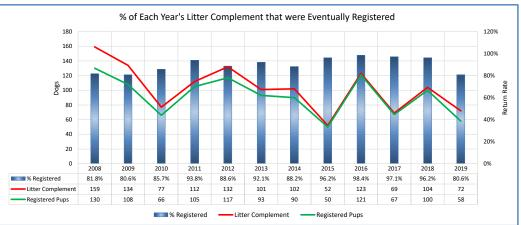
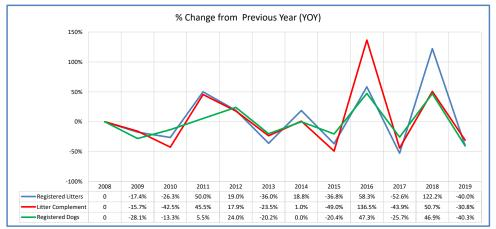
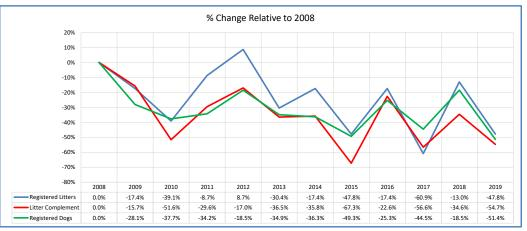
	Ibizan Hounds													
	Low Entry Breed													
	Metric	2008	2009	2010	2011	2012	2013	2014	2015	2016	2017	2018	2019	Notes
	Registered Litters	23	19	14	21	25	16	19	12	19	9	20	12	# AKC litters registered each year
	Litter Complement	159	134	77	112	132	101	102	52	123	69	104	72	# Pups in each year's litters (known as the "Complement")
	Average Complement	6.91	7.05	5.50	5.33	5.28	6.31	5.37	4.33	6.47	7.67	5.20	6.00	Average # of pups per litter
	Individually Registered Pups (to date)	130	108	66	105	117	93	90	50	121	67	100	58	# Pups from each year's litters individually registered (to date)
S.	Actual Return Rate (to date)	81.8%	80.6%	85.7%	93.8%	88.6%	92.1%	88.2%	96.2%	98.4%	97.1%	96.2%	80.6%	% Pups from each year's litters individually registered (to date)
Stai	Limited Registrations (to date)	8	9	7	5	14	8	4	1	17	14	6	5	# Limited Registrations from each year's litters (to date)
מ ו	% Complement Registered Limited (to date)	5.0%	6.7%	9.1%	4.5%	10.6%	7.9%	3.9%	1.9%	13.8%	20.3%	5.8%	6.9%	
aren	Revoked Limited (to date)	-	2	3	-	1	-	-	-	3	1	-		# Revoked Limited Dogs from each year's litters (to date)
Rele	Litters from Revoked Limited (to date)	-	2	2	-	1	-	-	-	2	1	-	-	Litters involving each year's Revoked Limited (to date)
_	Complement Bitches Bred	16	13	9	12	11	13	12	2	1	-	-		Bitches from each year's litters that have been bred (to date)
דוננכו	Complement Dogs Bred	8	10	6	7	8	5	6	1	9	-	-	-	Males from each year's litters that have been bred (to date)
:	Total Complement Bred (to date)	24	23	15	19	19	18	18	3	10	-	-	-	Total from each year's litters that have been bred (to date)
5	% Complement Bred (to date)	15.1%	17.2%	19.5%	17.0%	14.4%	17.8%	17.6%	5.8%	8.1%	0.0%	0.0%	0.0%	% of each year's litters that have been bred (to date)
•	Complement Bitches in Conformation	50	40	23	37	44	44	39	27	46	24	47	8	# Bitches from each year's litters in Conformation (to date)
	Complement Dogs in Conformation	37	32	17	38	46	32	31	16	42	15	29	10	# Males from each year's litters in Conformation (to date)
	Total Complement in Conformation (to date)	87	72	40	75	90	76	70	43	88	39	76	18	Total from each year's litters in Conformation (to date)
i	% Complement in Conformation (to date)	54.7%	53.7%	51.9%	67.0%	68.2%	75.2%	68.6%	82.7%	71.5%	56.5%	73.1%	25.0%	% of each year's litters in Conformation (to date)
	Total Complement in Companion (to date)	2	3	-	7	8	9	7	6	7	2	3	1	Total from each year's litters in Companion (to date)
	% Complement in Companion (to date)	1.26%	2.24%	0.00%	6.25%	6.06%	8.91%	6.86%	11.54%	5.69%	2.90%	2.88%	1.39%	% of each year's litters in Companion (to date)
	Total Complement Placing in Performance (to date)	44	38	20	34	55	46	36	20	66	22	35		Total from each year's litters placing in Performance (to date)
	% Complement Placing in Performance (to date)	27.7%	28.4%	26.0%	30.4%	41.7%	45.5%	35.3%	38.5%	53.7%	31.9%	33.7%	0.0%	% of each year's litters placing in Performance (to date)
						<u> </u>		<u> </u>						
	AKC Dog Registrations	142	104	89	93	115	92	88	67	96	77	113	69	# Registered from AKC Litters during each year
	FSS Registrations	-	-	-	-	-	-	-	-	-	-	-	-	# of FSS Dog Registrations each year
	Conditional Registrations	-	-	-	-	-	-	-	-	-	-	-	-	# of Conditional Registrations each year
	Open Registrations	- 4	- 1	- 2	- 3	- 4	-	- 5	-	- 13	-	-	-	# of Open Registrations each year # of Foreign-born Registrations each year
	Foreign Registrations Total Dogs Registered	146	105	91	96	119	95	93	74	109	4 81	6 119		Total Dog Registrations each year
200	Total Dogs negistered	140	103	31	90	115	93	33	74	109	01	119	/1	Total Dog Registrations each year
	Unique Bitches Bred (each year)	23	19	14	21	24	16	18	12	19	9	19		Unique # bitches bred each year
,	Unique Dogs Bred (each year)	20	19	13	19	22	16	17	12	17	8	20		Unique # males bred each year
0	Total Bred (each year)	43	38	27	40	46	32	35	24	36	17	39	23	Unique # bred each year
2	Unique Bitches in Conformation (each year)	144	150	147	138	148	134	149	143	138	143	153	134	Unique # of bitches in Conformation each year
9	Unique Dogs in Conformation (each year)	108	109	106	96	117	121	117	103	108	105	105	91	Unique # of males in Conformation each year
í	Total Unique in Conformation (each year)	252	259	253	234	265	255	266	246	246	248	258		Unique # in Conformation each year
5	% Change Conformation		2.8%	-2.3%	-7.5%	13.2%	-3.8%	4.3%	-7.5%	0.0%	0.8%	4.0%	-12.8%	YOY % Change Conformation total dogs
2	Unique Bitches in Companion (each year)	8	6	7	5	3	7	8	10	7	9	13		Unique # of bitches in Companion each year
	Unique Dogs in Companion (each year)	6	9	6	4	5	4	7	10	9	6	8		Unique # of males in Companion each year
വള	Total Unique in Companion (each year)	14	15	13	9	8	11	15	20	16	15	21		Unique # in Companion each year
	% Change Companion		7.1%	-13.3%	-30.8%	-11.1%	37.5%	36.4%	33.3%	-20.0%	-6.3%	40.0%	23.8%	YOY % Change Companion total dogs
	Unique Bitches Placing in Performance (each year)	48	52	59	66	70	79	93	84	83	81	100	108	Unique # of bitches placing in Performance each year
	Unique Dogs Placing in Performance (each year)	39	49	50	43	52	61	63	65	53	67	72		Unique # of males placing in Performance each year
	Total Unique Placing in Performance (each year) % Change Performance	87	101 16.1%	109 7.9%	109 0.0%	122 11.9%	140 14.8%	156 11.4%	149 -4.5%	136	148 8.8%	172		Unique # placing in Performance each year YOY % Change Performance total dogs placing
						•				-8.7%		16.2%		101 / Gridinge i enformance total dogs placing
	% Change YOY	2008	2009	2010	2011	2012	2013	2014	2015	2016	2017	2018	2019	
	Registered Litters	N/A	-17.4%	-26.3%	50.0%	19.0%	-36.0%	18.8%	-36.8%	58.3%	-52.6%	122.2%	-40.0%	These %'s are calculated to show the change each year from the previous year.
	Litter Complement Registered Dogs	N/A N/A	-15.7% -28.1%	-42.5% -13.3%	45.5% 5.5%	17.9% 24.0%	-23.5% -20.2%	1.0% 0.0%	-49.0% -20.4%	136.5% 47.3%	-43.9% -25.7%	50.7% 46.9%	-30.8% -40.3%	
		11//	-20.1/0	-13.3/0	J.J/0	24.0/0		0.0/0	-20.4/0	47.3/0	-LJ.//0	40.7/0	-40.3/0	
		2000	2000	2010	2011	2042	2042	2014	2045	2046	204-	2010	2010	
	% Change Relative 2008	2008	2009	2010	2011	2012	2013	2014	2015	2016	2017	2018	2019	
		2008 0.0% 0.0%	2009 -17.4% -15.7%	2010 -39.1% -51.6%	<b>2011</b> -8.7% -29.6%	<b>2012</b> 8.7% -17.0%	<b>2013</b> -30.4% -36.5%	<b>2014</b> -17.4% -35.8%	<b>2015</b> -47.8% -67.3%	<b>2016</b> -17.4% -22.6%	<b>2017</b> -60.9% -56.6%	2018 -13.0% -34.6%	<b>2019</b> -47.8% -54.7%	These %'s are calculated to show the change each year compared to 2008.

## **Ibizan Hounds**









## **Ibizan Hounds**

